# Common hardware issues

Last Modified on 03/29/2024 10:37 am EDT

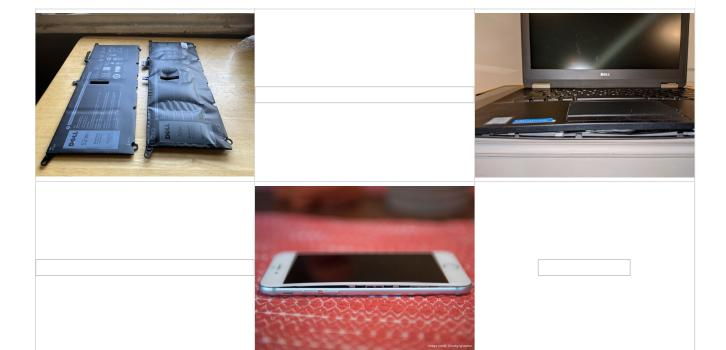
This article reviews hardware issues that **can affect personal and College** devices -- learn how to avoid each one!

#### See also:

- · Data backup: Why, where, and how
- Shipping devices to LITS

## **Battery swell**

Warning: A swollen battery is a fire hazard and can ignite if damaged.



Batteries slowly change shape over their lifespan, but this process can be worsened through bad charging habits or a poor quality battery. Check the frame of your laptop or phone for signs of **warping** -- try placing the device on a flat surface and **see if it is wobbly or unbalanced**.

#### How to avoid


- Turn off your device when not in-use (e.g., overnight)
- Unplug your device when it reaches 100% charge
- Do not store your device in environments with extreme temperatures

### How to resolve

- . Stop using the device and turn it off immediately
- · Unplug any cables or accessories
- · Avoid putting pressure on the device
- Personal device: Contact the device's manufacturer or a local repair shop []
- College device: Contact the Help Desk for a replacement and/or repair

## **Cable fray**

Warning: Avoid using frayed cables, as there's a risk of electrical shock.



The shielding around modern cables can withstand a fair amount of wear and tear. However, bending the cable or wrapping it tightly can cause specific "joints" in the cable to wear out more quickly and potentially **break the shielding** or the **cabling** itself.

### How to avoid

- · Wrap cables with some slack
- Avoid pinching cables or using angles of 90° or less

#### How to resolve

- · Replace with a new cable
- College device: Contact the Help Desk for a replacement

## **Cracked display**



Laptop and phone displays are **fragile** and prone to cracking, especially when subjected to **sudden force** (e.g., a drop) or **sustained pressure** (e.g., between or underneath heavy books in a backpack).

#### How to avoid

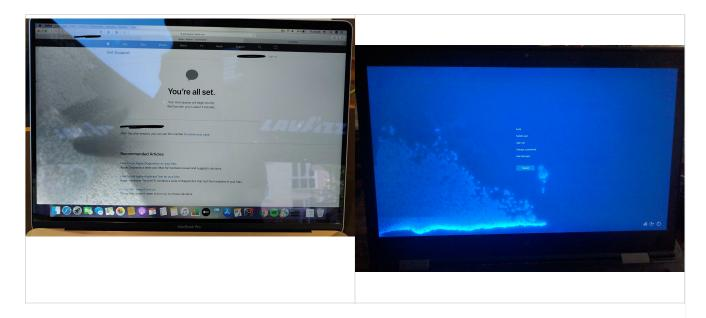
- When transporting your device, use a padded carrying case
- · Always close your laptop's lid when carrying it
- Do not close your laptop's lid when item(s) or debris is on the keyboard

### How to resolve

- Personal device: Contact the device's manufacturer or a local repair shop []
- College device: Contact the Help Desk for a repair

## Liquid damage

Warning: If you suspect your device has liquid damage, turn it off immediately and DO NOT turn it back on.



Liquid damage is one of the most common and **harmful** issues to befall an electronic device. It can happen **directly** (e.g., spilling a liquid on the device chassis) or **indirectly** (e.g., storage in a humid environment).

### How to avoid

- When transporting your device, use a water-resistant carrying case
- Do not keep open liquid containers near your device
- Avoid placing your device near sources of condensation (e.g., air-conditioning units or beverages)

### How to resolve

- Stop using the device and immediately turn it off by holding down the power button for ~10 seconds
- Unplug any cables or accessories
- Open the laptop, place it on a flat surface like a tent, and let it sit for at least 48 hours
  - Ensure the device is turned OFF
- Point a fan at the device for additional airflow
- Personal device: Contact the device's manufacturer or a local repair shop | before you power it on
  - Contact the Help Desk to ensure your device is properly dried
- College device: Contact the Help Desk for a replacement and/or repair before you power it on

### **Questions?**

If you have any additional questions or problems, don't hesitate to reach out to the Help Desk!

Phone: 610-526-7440 | Library and Help Desk hours

Email: help@brynmawr.edu | Service catalog []

Location: Canaday Library 1st floor